

TARA JV CORP FIRE TEST REPORT

SCOPE OF WORK

ASTM E84 TESTING ON LEADCLEAR

REPORT NUMBER

17126.01-121-24

TEST DATE

07/31/18

ISSUE DATE

08/03/18

RECORD RETENTION END DATE

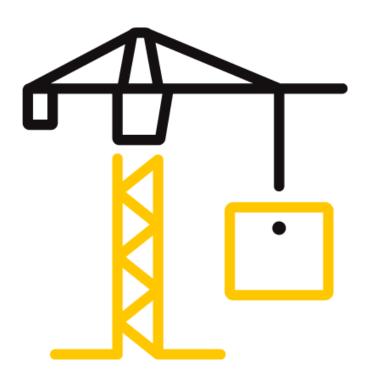
07/31/22

PAGES

11

DOCUMENT CONTROL NUMBER

RT-R-AMER-Test-2780 (05/24/18) © 2017 INTERTEK





Telephone: 717-764-7700 Facsimile: 717-764-4129 www.intertek.com/building

TEST REPORT FOR TARA JV CORP

Report No.: I7126.01-121-24

Date: 08/03/18

REPORT ISSUED TO

TARA JV CORP

1 Crooker Place

Port Washington, New York 11050

SECTION 1

SCOPE

Intertek Building & Construction (B&C) was contracted by Tara JV Corp, Port Washington, New York, to evaluate the flame spread and smoke developed properties of Leadclear. Testing was conducted at the Intertek B&C test facility in York, Pennsylvania. Results obtained are tested values and were secured by using the designated test method(s). A summary of test results and the complete graphical test data is reported herein.

This report does not constitute performance certification of this product nor an opinion or endorsement by this laboratory.

SECTION 2

SUMMARY OF TEST RESULTS

Specimen I.D.: Leadclear by Mercury Paint Corporation

ASTM E84 Test Results

FLAME SPREAD INDEX	SMOKE DEVELOPED INDEX
45	30

^{*}See Section 8 for additional information and commentary

For INTERTEK B&C:

COMPLETED BY: Ben Samson REVIEWED BY: Ethan Grove

TITLE: Technician – Fire Testing TITLE: Manager – Fire Testing

SIGNATURE: SIGNATURE: DATE: 08/03/18

BTS:ddr

This report is for the exclusive use of Intertek's Client and is provided pursuant to the agreement between Intertek and its Client. Intertek's responsibility and liability are limited to the terms and conditions of the agreement. Intertek assumes no liability to any party, other than to the Client in accordance with the agreement, for any loss, expense or damage occasioned by the use of this report. Only the Client is authorized to permit copying or distribution of this report and then only in its entirety. Any use of the Intertek name or one of its marks for the sale or advertisement of the tested material, product or service must first be approved in writing by Intertek. The observations and test results in this report are relevant only to the sample(s) tested. This report by itself does not imply that the material, product, or service is or has ever been under an Intertek certification program.

Version: 05/24/18 Page 2 of 11 RT-R-AMER-Test-2780



Telephone: 717-764-7700 Facsimile: 717-764-4129 www.intertek.com/building

TEST REPORT FOR TARA JV CORP

Report No.: I7126.01-121-24

Date: 08/03/18

SECTION 3

TEST METHOD

The specimens were evaluated in accordance with the following:

ASTM E84-18, Standard Test Method for Surface Burning Characteristics of Building Materials

SECTION 4

MATERIAL SOURCE/INSTALLATION

The test specimen was submitted to Intertek directly from the client. Samples were not independently selected for testing. Intertek has not verified the composition, manufacturing techniques or quality assurance procedures. The specimens, identified as Leadclear by Mercury Paint Corporation, were received in good order.

SECTION 5

LIST OF OBSERVERS

NAME	COMPANY	
Ben Samson	Intertek B&C	
Scott Gingrich	Intertek B&C	
Isaiah Gingrich	Intertek B&C	

Version: 05/24/18 Page 3 of 11 RT-R-AMER-Test-2780



Telephone: 717-764-7700 Facsimile: 717-764-4129 www.intertek.com/building

TEST REPORT FOR TARA JV CORP

Report No.: I7126.01-121-24

Date: 08/03/18

SECTION 6

TEST PROCEDURE

This report describes the results of testing conducted in accordance with ASTM E84-18; Standard Test Method for Surface Burning Characteristics of Building Materials. The test method is for comparative surface burning behavior of building materials by determining a flame spread index (FSI) and a smoke developed index (SDI). This test is generally applicable to exposed surfaces, such as finish materials for ceilings or walls, provided that the material or assembly of materials, by its own structural quality or the manner in which it is tested and intended for use, is capable of supporting itself in position or being supported during the test period.

"The use of supporting materials on the underside of the test specimen may lower the flame spread index from that which might be obtained if the specimen could be tested without such support. This method may not be appropriate for obtaining comparative surface burning behavior of some cellular plastic materials. Testing of materials that melt, drip, or delaminate to such a degree that the continuity of the flame front is destroyed, results in low flame spread indices that do not relate directly to indices obtained by testing materials that remain in place." – ASTM E84-18 Section 1.3

The purpose of the method is to determine the relative burning behaviour of the material by observing the flame spread along the specimen. Flame spread and smoke density developed are reported, however, there is not necessarily a relationship between these two measurements.

It is the expressed intent of the test method to provide only comparative measurements of surface flame spread and smoke density of the tested material against measurements for select grade red oak flooring and fiber-cement board when tested under specific fire exposure conditions. The test method exposes a nominal 24-ft (7.32-m) long by 20-in. (508-mm) wide test specimen to a controlled air flow and flaming fire exposure adjusted to produce a specific flame spread distance vs time calibration using select grade red oak flooring.

The test method does not provide information regarding heat transmission through the tested surface, the effect of aggravated flame spread behavior resulting from the proximity of combustible walls and ceilings, or the classification or definition of materials as noncombustible using flame spread index alone.

This standard should be used to measure and describe the properties of materials, products, or assemblies in response to heat and flame under controlled laboratory conditions and should not be used to describe or appraise the fire hazard or fire risk of materials, products, or assemblies under actual fire conditions. However, results of this test may be used as elements of a fire risk assessment which takes into account all of the factors which are pertinent to an assessment of the fire hazard of a particular end use.

There were no deviations from the requirements prescribed in ASTM E84-18.

Version: 05/24/18 Page 4 of 11 RT-R-AMER-Test-2780



Telephone: 717-764-7700 Facsimile: 717-764-4129 www.intertek.com/building

TEST REPORT FOR TARA JV CORP

Report No.: I7126.01-121-24

Date: 08/03/18

SECTION 7

TEST SPECIMEN DESCRIPTION

MANUFACTURER*	Mercury Paint Corporation	
PRODUCT TYPE*	Leadclear ultra translucent lead based paint encapsulate	
SERIES/MODEL*	Leadclear	
COMPOSITION*	N/A	
CONDITIONING TIME	72+ hr.	
SPECIMEN SIZE	24 in. wide x 24 in. long	
THICKNESS	3/4 in.	
SPECIMEN SECTIONS	12	
TOTAL WEIGHT	8.3 lbs.	
COLOR	Clear coating	
SIDE TO FLAME*	Client specified coated face	
SUPPORT USED*	Material was self-supporting	
MOUNTING METHOD	Material was self-supporting	
SUBSTRATE USED*	5/8 in. thick United States Gypsum Sheetrock® Brand Ultralight	
JODSTRATE OSED	Firecode X Gypsum Panels	
NOTES/ADDITIONAL	N/A	
SAMPLE INFO	IV/A	
CEMENT BOARD	1/4 in. thick fiber cement board was placed on top of the sample.	

^{*}From the client's material description and/or instructions

Note: Specimens were conditioned as per the requirements of Section 6.4 of ASTM E84.

Version: 05/24/18 Page 5 of 11 RT-R-AMER-Test-2780



Telephone: 717-764-7700 Facsimile: 717-764-4129 www.intertek.com/building

TEST REPORT FOR TARA JV CORP

Report No.: I7126.01-121-24

Date: 08/03/18

SECTION 8

TEST RESULTS

TEST RESULTS	
Test Date	07/31/18
Test Operator	Ben Samson
Flame Spread Index (FSI)	45
Smoke Developed Index (SDI)	30
Red Oak Calibration (% * Min)	91.46

TEST DATA	
FSI (unrounded)	42.6
SDI (unrounded)	28.0
FS * Time Area (Ft * Min)	82.6
Smoke Area (% * Min)	25.6
Fuel Area (°F * Min)	4765.1

TEST OBSERVATIONS	
Ignition Time	00:29 (Min:Sec)
Max Flame Front Advance	9.4 Feet
Time to Max Flame Front	01:27 (Min:Sec)
Max Temp At Exposed T/C	547.1°F
Time To Max Temp	09:50 (Min:Sec)
Dripping Observed	01:42 (Min:Sec)
Flaming On Floor Observed	None
After Flame Top Observed	None
After Flame Floor Observed	None
Sagging Observed	None
Delamination Observed	None
Shrinkage Observed	None
Fallout Observed	None
Cracking Observed	None
Observations After the Test	None

Version: 05/24/18 Page 6 of 11 RT-R-AMER-Test-2780



Telephone: 717-764-7700 Facsimile: 717-764-4129 www.intertek.com/building

TEST REPORT FOR TARA JV CORP

Report No.: I7126.01-121-24

Date: 08/03/18

SECTION 8 (Continued)

TEST RESULTS

COMMENTARY ON CLASSIFICATION

Neither ASTM E84 nor UL 723 include classification criteria for the results obtained from testing. The International Building Code® (IBC), NFPA 101: Life Safety Code® (NFPA 101), and NFPA 5000: Building Construction and Safety Code® (NFPA 5000) all describe a set of classification criteria required for interior wall and ceiling finish materials based on Flame Spread Index and Smoke Developed Index when tested in accordance with ASTM E84 or UL 723. The classification criteria for all three model codes is the same:

Class	Flame Spread Index	Smoke Developed Index
А	0-25	0-450
В	26-75	0-450
С	76-200	0-450

Note that classification under this scheme for interior wall and ceiling finishes does not strictly apply to all products or materials tested in accordance with ASTM E84 or UL 723 because not all products or materials are recommended or suitable for use as interior wall or ceiling finish materials in buildings, regardless of the surface burning characteristics. Consult with the product manufacturer and the local authority having jurisdiction (AHJ) regarding specific applications of a given product or material.

Version: 05/24/18 Page 7 of 11 RT-R-AMER-Test-2780



Telephone: 717-764-7700 Facsimile: 717-764-4129 www.intertek.com/building

TEST REPORT FOR TARA JV CORP

Report No.: I7126.01-121-24

Date: 08/03/18

SECTION 9

PHOTOGRAPHS



Photo No. 1
Exposed Surface of the Test Specimen (Pre-test)



Photo No. 2
Unexposed Surface of the Test Specimen (Pre-test)



Telephone: 717-764-7700 Facsimile: 717-764-4129 www.intertek.com/building

TEST REPORT FOR TARA JV CORP

Report No.: I7126.01-121-24

Date: 08/03/18

SECTION 9 (Continued)

PHOTOGRAPHS



Photo No. 3
Unexposed Surface of the Test Specimen (Post-test)




Photo No. 4
Exposed Surface of the Test Specimen (Post-test)



Telephone: 717-764-7700 Facsimile: 717-764-4129 www.intertek.com/building

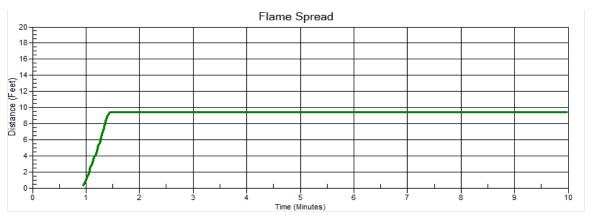
TEST REPORT FOR TARA JV CORP

Report No.: I7126.01-121-24

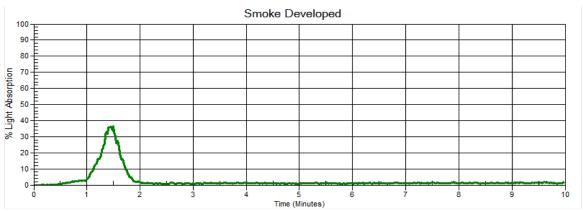
Date: 08/03/18

SECTION 10

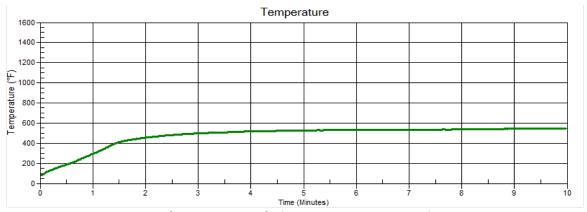
GRAPHS



Graph No. 1 - Flame Spread Distance Versus Time



Graph No. 2 - Light Obscuration Versus Time



Graph No. 3 - Tunnel Air Temperature Versus Time

Version: 05/24/18 Page 10 of 11 RT-R-AMER-Test-2780



Telephone: 717-764-7700 Facsimile: 717-764-4129 www.intertek.com/building

TEST REPORT FOR TARA JV CORP

Report No.: I7126.01-121-24

Date: 08/03/18

SECTION 11

REVISION LOG

REVISION #	DATE	PAGES	REVISION
0	08/03/18	N/A	Original Report Issue